DISCRETE SEMICONDUCTORS

DATA SHEET



BA482; BA483; BA484 Band-switching diodes

Product specification
Supersedes data of January 1982
File under Discrete Semiconductors, SC01

1996 Apr 17





Band-switching diodes

BA483 has been discontinued

BA482; BA483; BA484

FEATURES

Continuous reverse voltage: max. 35 V

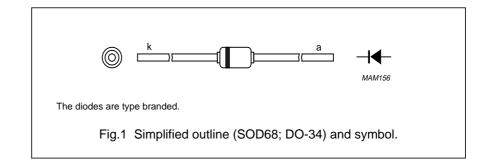
- Continuous forward current: max. 100 mA
- Low diode capacitance: max. 1.0 to 1.6 pF
- Low diode forward resistance: max. 0.7 to 1.2 Ω.

APPLICATION

· VHF television tuners.

DESCRIPTION

Planar high performance band-switching diode in a hermetically sealed glass SOD68 (DO-34) package.



LIMITING VALUES

In accordance with the Absolute Maximum Rating System (IEC 134).

SYMBOL	PARAMETER		MAX.	UNIT
V _R	continuous reverse voltage	_	35	V
I _F	continuous forward current		100	mA
T _{stg}	storage temperature		+150	°C
T _j	junction temperature	_	150	°C

ELECTRICAL CHARACTERISTICS

 $T_i = 25$ °C unless otherwise specified.

SYMBOL	PARAMETER	CONDITIONS	TYP.	MAX.	UNIT
V _F	forward voltage	I _F = 100 mA; see Fig.2	_	1.2	V
I _R	reverse current	see Fig.3			
		V _R = 20V	-	100	nA
		V _R = 20 V; T _{amb} = 75 °C	-	1	μΑ
C _d	diode capacitance	f = 1 to 100 MHz; V _R = 3 V; see Fig.4			
	BA482		0.8	1.2	pF
	BA483		0.7	1.0	pF
	BA484		1.0	1.6	pF
r _D	diode forward resistance	I _F = 3 mA; f = 200 MHz; see Fig.5			
	BA482		0.6	0.7	Ω
	BA483		0.8	1.2	Ω
	BA484		0.8	1.2	Ω

1996 Apr 17 2

Philips Semiconductors Product specification

Band-switching diodes

BA482; BA483; BA484

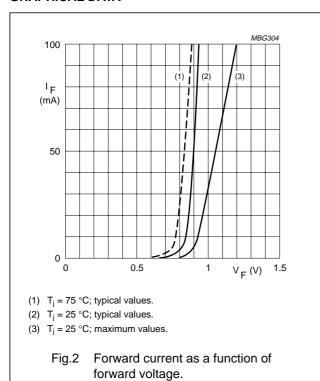
THERMAL CHARACTERISTICS

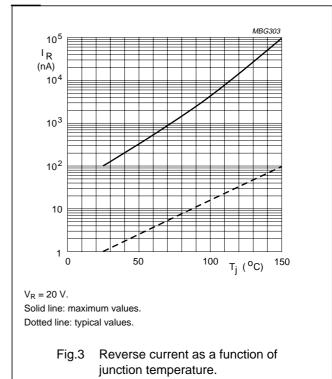
SYMBOL	PARAMETER	CONDITIONS	VALUE	UNIT
R _{th j-tp}	thermal resistance from junction to tie-point	lead length 10 mm	300	K/W
R _{th j-a}	thermal resistance from junction to ambient	lead length 10 mm; note 1	500	K/W

Note

1. Device mounted on a FR4 printed-circuit board without metallization pad.

GRAPHICAL DATA

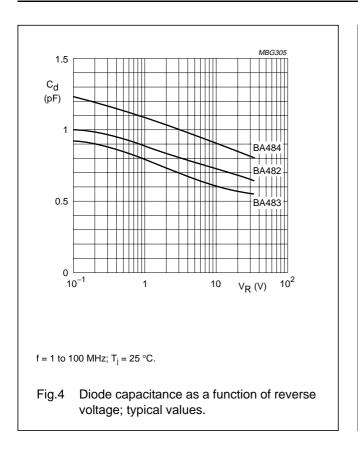




Philips Semiconductors Product specification

Band-switching diodes

BA482; BA483; BA484



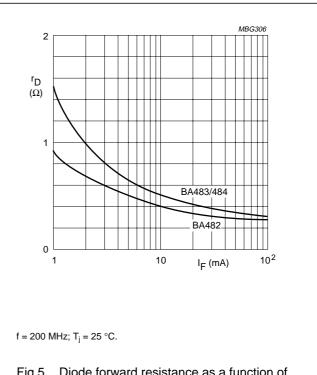


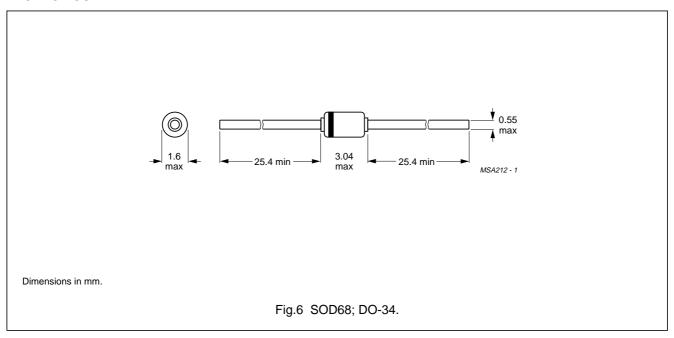
Fig.5 Diode forward resistance as a function of forward current; typical values.

Philips Semiconductors Product specification

Band-switching diodes

BA482; BA483; BA484

PACKAGE OUTLINE



DEFINITIONS

Data Sheet Status			
Objective specification	This data sheet contains target or goal specifications for product development.		
Preliminary specification	This data sheet contains preliminary data; supplementary data may be published later.		
Product specification	This data sheet contains final product specifications.		
Limiting values			

Limiting values given are in accordance with the Absolute Maximum Rating System (IEC 134). Stress above one or more of the limiting values may cause permanent damage to the device. These are stress ratings only and operation of the device at these or at any other conditions above those given in the Characteristics sections of the specification is not implied. Exposure to limiting values for extended periods may affect device reliability.

Application information

Where application information is given, it is advisory and does not form part of the specification.

LIFE SUPPORT APPLICATIONS

These products are not designed for use in life support appliances, devices, or systems where malfunction of these products can reasonably be expected to result in personal injury. Philips customers using or selling these products for use in such applications do so at their own risk and agree to fully indemnify Philips for any damages resulting from such improper use or sale.

1996 Apr 17 5